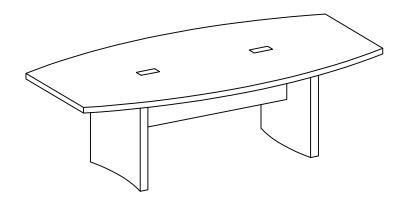
realoffice



Aberdeen Series[™]
Conference Table 96" x 48"
Model No. ACTB8

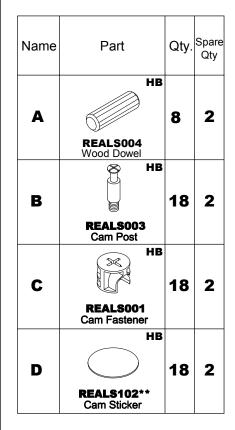


ASSEMBLY INSTRUCTIONS
CALL 1-800-822-8037 FOR ASSISTANCE

P/N **ACTB8** REV 07 08/09/10

www.mayline.com

PARTS LIST

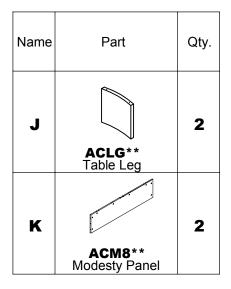


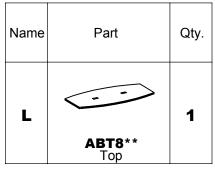
Name	Part	Qty.	Spare Qty
E	REALS099 Grommet	2	
F	HB REAL067 Leveler	4	
	HARDMANE		
	АСТВНВ		

Items with HB are in hardware box.

**Denotes Color Code

PARTS LIST





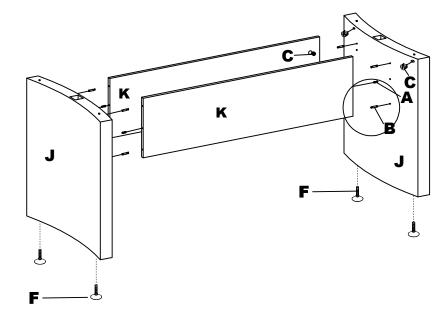
IMPORTANT!

Review ALL instructions before beginning assembly.

These instructions are provided to avoid problems that may occur from improper assembly or installation. Mayline and/or its distributor are not responsible for failure resulting from improper assembly or installation of this product. Moreover, all warranties are void for failure to follow these assembly instructions.

**Denotes Color Code





NOTE: The arrow on the face of the Cam (C) should point towards the Cam Post (B) for proper alignment.

